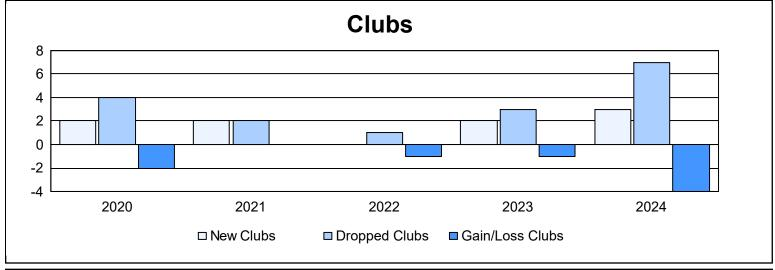
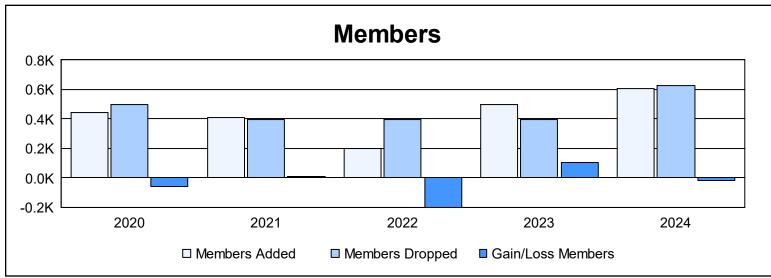
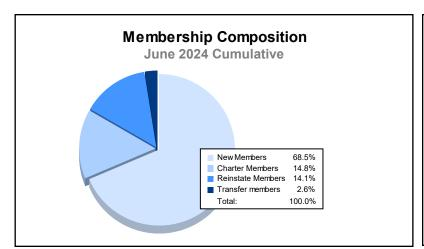
District 354 F

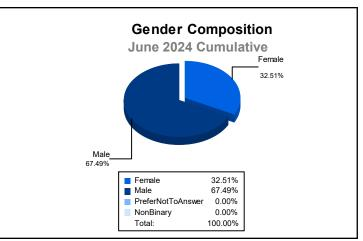
As of June 2024 Cumulative

Year	New Clubs	Dropped Clubs	Gain/ Loss Clubs	New Members	Charter Members	Reinstate Members	Transfer Members	Total Member Added	Total Members Dropped	Gain/ Loss Members
2019-2020	2	4	-2	361	66	12	2	441	500	-59
2020-2021	2	2	0	323	73	8	4	408	397	11
2021-2022	0	1	-1	183	3	7	7	200	398	-198
2022-2023	2	3	-1	427	61	10	2	500	399	101
2023-2024	3	7	-4	417	90	86	16	609	626	-17
Average	2	3	-2	342	59	25	6	432	464	-32









MBR0065 Page 2 of 2 8/14/2024 5:22:44PM